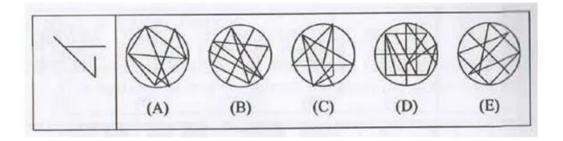


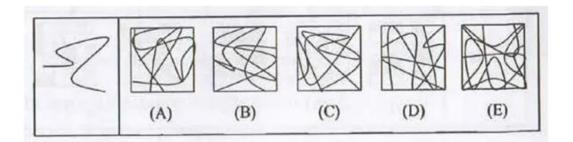
Set 1: *Hidden Figure*

Directions: In each question, there's a simple figure at the left and four or more complicated drawings at the right. Your task is to identify the complicated drawing where the simple figure is hidden. The hidden figure may appear in a different position, but it must have the same size and shape as the simple figure.

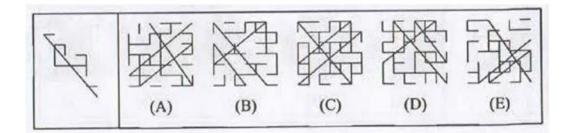
1.



2.



3.



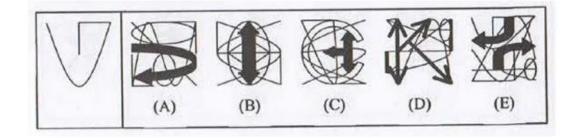


To get the answer key and more NMAT review materials, visit <u>https://filipiknow.net/nmat-</u> reviewer/

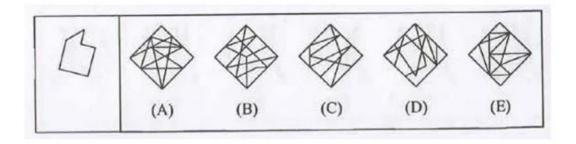


Set 1: *Hidden Figure*

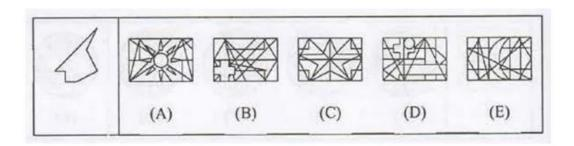
4.



5.



6.



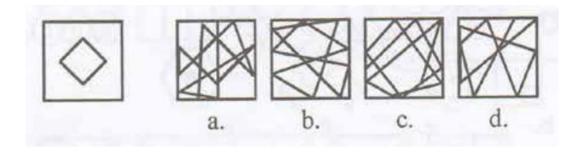


To get the answer key and more NMAT review materials, visit <u>https://filipiknow.net/nmat-</u> <u>reviewer/</u>

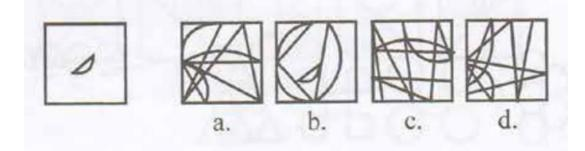


Set 1: *Hidden Figure*

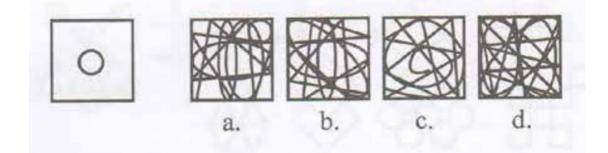
7.



8.



9.



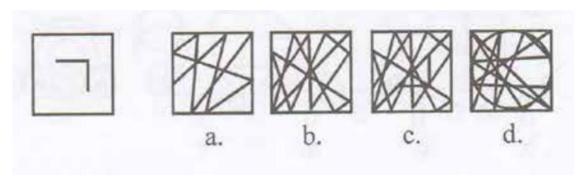


To get the answer key and more NMAT review materials, visit <u>https://filipiknow.net/nmat-</u> reviewer/

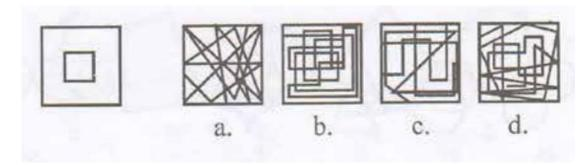


Set 1: *Hidden Figure*

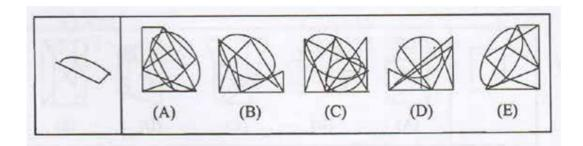
10.



11.



12.



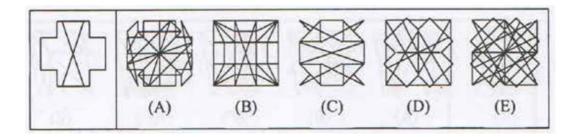


To get the answer key and more NMAT review materials, visit <u>https://filipiknow.net/nmat-</u> <u>reviewer/</u>

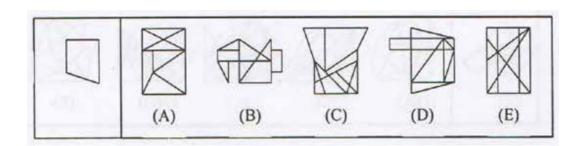


Set 1: *Hidden Figure*

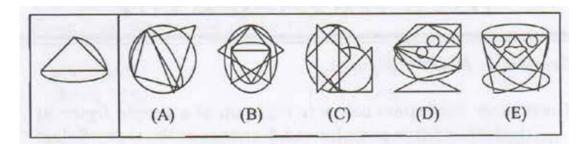
13.



14.



15.



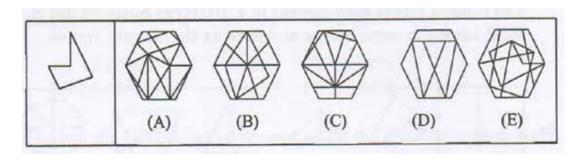


To get the answer key and more NMAT review materials, visit <u>https://filipiknow.net/nmat-</u> <u>reviewer/</u>

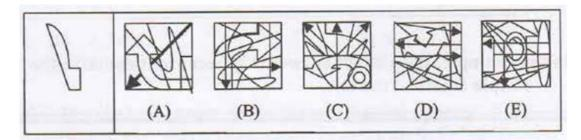


Set 1: *Hidden Figure*

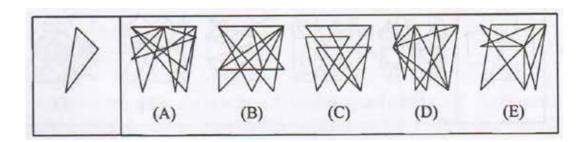
16.



17.



18.





To get the answer key and more NMAT review materials, visit <u>https://filipiknow.net/nmat-</u> <u>reviewer/</u>